Thoroughbred Market Report



OCTOBER 2024

Editor – Bill Oppenheim, bopp@billoppenheim.com Managing Editor – Emily J Plant PhD, emily@billoppenheim.com Worldwide Sales Ticker – Brianne Stanley, bristanley1@gmail.com

Copyright 2024: The Bill Oppenheim Group

For subscription information go to **www.billoppenheim.com** or contact info@billoppenheim.com

Thoroughbred Market Report

OCTOBER 2024



Frankel is the leading European sire by yearling average so far in 2024, with 30 sold for an average of \$974,087/€896,501 Photo courtesy Juddmonte

TABLE OF CONTENTS	PAGE
SECTION 1: YEARLING MARKET UPDATE	1
SECTION 2: WORLDWIDE SALES TICKER	3
SECTION 3: KENTUCKY NOVEMBER SALES PREVIEW	5
SECTION 4: BILL'S TWEETS	9

IN THIS ISSUE

- European Yearling Sales through Tattersalls October Book 1, which was hands-down the hottest yearling sale in a year which has seen tremendous demand for 500,000+ yearlings. The October 1 average of 370,501 gns was +24% from the previous record set in 2022. For all European yearling sales through October 1, Frankel (\$974,087) and Dubawi (\$948,149) have the highest averages of all North American and European sires.
- Kentucky November Sales sire preview. Fifteen sires have 30+ weanlings catalogued at Fasig-Tipton and Keeneland
 of which 12 are first-crop (F2024) sires of weanlings. Ashford is represented by three of the top four: Golden Pal (60),
 Jack Christopher (53), and Epicenter (43). Gainesway's Olympiad has 48 catalogued. The crop's two biggest names,
 Flightline and Life Is Good, have nine and 17 catalogued respectively. This seems to us to be a particularly salty
 group of sire prospects.
- Similarly, six of the 10 sires with 25+ mares catalogued in foal covered their first mares this year (we designate these as F2025 sires). Spendthrift's Taiba (43) and Lane's End's Up To The Mark (34) have the most catalogued. Gunite (28), Forte (27), Elite Power (27), and Arcangelo (25) also have 25+ mares catalogued in foal.
- Worldwide Sales Tickers for the European yearling sales between Keeneland September and Tattersalls October 1.
- Bill's Tweets, which we do recommend scanning as he sometimes has Thoughts or factoids on individual sires, sales, or industry issues which aren't otherwise published.

To subscribe to the Thoroughbred Market Report please visit https://billoppenheim.com/abouttmr.php or email emily@billoppenheim.com

SECTION 1: YEARLING MARKET UPDATE



Tattersalls October 1 Sale Topper- lot 68 Frankel x Aljazzi (Shamardal) Sold for 4.4M guineas to Amo Racing Consigned by Newsells Park Stud Ltd.

TATTERSALLS OCTOBER REBOUNDS FROM '23 DECLINE, BEATS '22 RECORDS

After the early European sales all suffered modest declines in gross from last year's totals, Keeneland September showed gains from 2023 – not big gains, but gains nonetheless. Book 1 was up slightly in gross and had an 11% gain in average to \$586,103 (but only 55% sold/catalogued) and the entire sale grossed over \$400-million for the third straight year; this year's gross was \$427,800,000 versus \$408-million last year and \$418-million in 2022. The view was these results testified to the depth of the market in North America, with 36 seven-figure yearlings selling to 24 different buyers and an eye-popping 185 yearlings selling for \$500,000 or more.

The scene then shifted back to Ireland, where Tattersalls Ireland and Goffs Orby 1 and 2 were all down marginally in gross, though Orby 1 was up 4% in average to €128,026. Tattersalls October 1 sale hit record highs in 2022, when 424 yearlings from a catalogue of 550 grossed 126,671,000 guineas and averaged 298,852 gns. The sale's gross then unaccountably dropped by a quarter last year, to 95.395,000 gns; safe to say no one was expecting the fireworks that went off October 8-10 in Newmarket. From a 19% smaller catalogue 345 yearlings sold over the three days of October 1 and still topped the 2022 gross with a 127,823,000 gns total, resulting in a 370,501 gns average (~US\$505,000) - some ridiculous percentage higher than last year but more to the point +24% from the 2022 high-water mark – with a 76.8% clearance rate from the catalogue. This was widely

ascribed to AMO Racing's Kia Joorabchian putting his team squarely into the top of the market, which was true, but that wasn't the half of it. The momentum continued into Book 2, which as we went to press was flirting with a 110,000 gns average, 15% higher than the 2022 average of 96,020 gns. It's been a surprising, and very impressive, six days of selling at Tattersalls in October Books 1 and 2.

At the end of Keeneland September four American sires had averaged over \$500,000 at this year's sales: Curlin (\$610,800), Into Mischief (\$593,679), Gun Runner (\$564,729), and Tapit (\$501,230). These were all trumped by Frankel, who averaged US\$974,087 with 30 sold, and **Dubawi**, who averaged US\$948,149 with 14 sold through October 1 (neither had any sell in October 2). Five other sires averaged over US\$400,000: Siyouni (\$468,761); Kingman (\$446,777); Night of Thunder (\$431,153), who has now advanced to being a Top 10 European sire; Wootton Bassett (\$428,198), whose first Coolmore crop has him at the top of the European 2yo Sire List, ahead even of Mehmas and No Nay Never; and Sea The Stars (\$428,198). The two top second-crop sires (1st 3yo's) are Too Darn Hot (\$280,385) and **Blue Point** (\$242,603), while the top sire with first yearlings is St Mark's Basilica (\$278,377).

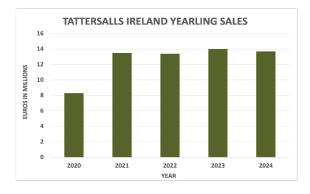
SECTION 1: EUROPEAN SIRES OF YEARLINGS- TOP 50 SIRES BY AVERAGE

Thru October 15, 2024

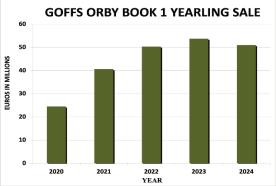
					2024	2022	#	#	US	US
SIRE NAME	YOB	HIS SIRE	FFLS	ST	FEE	FEE	# RING		AVG	MED
FRANKEL	2008	GALILEO	2014	ENG	350,000		31	30	974,087	625,280
DUBAWI		DUBAI MILLENNIUM		ENG	350,000	-	23	14	948,189	633,844
SIYOUNI	2007	PIVOTAL	2012	FR	-	140,000	36	28	468,761	269,774
KINGMAN		INVINCIBLE SPIRIT	2016	ENG	125,000	-	36	32	446,777	457,194
NIGHT OF THUNDER		DUBAWI	2017	IRE	100,000	75,000	50	40	431,153	316,001
WOOTTON BASSETT		IFFRAAJ	2013	IRE	200,000	150,000	77	66	428,198	269,774
SEA THE STARS		CAPE CROSS	2011	IRE	,	150,000	51	48	418,858	262,214
LOPE DE VEGA		SHAMARDAL	2012	IRE	,	125,000	55	53	350,281	268,937
CAMELOT	2009	MONTJEU	2015	IRE	50,000	75,000	50	47	307,238	156,954
NO NAY NEVER		SCAT DADDY	2016	IRE	150,000	125,000	62	49	289,148	185,000
TOO DARN HOT		DUBAWI	2021	ENG	65,000	45,000	40	35	280,385	208,426
ST MARK'S BASILICA		SIYOUNI	2023	IRE	50,000	65,000	56	44	278,377	143,423
BLUE POINT		SHAMARDAL	2021	IRE	60,000	40,000	59	52	242,603	132,181
ZARAK		DUBAWI	2019	FR	60,000	25,000	31	25	194,682	151,542
DARK ANGEL		ACCLAMATION	2009	IRE	60,000	60,000	70	65	182,722	87,404
NEW BAY		DUBAWI	2018	IRE	75,000	37,500	48	41	166,939	119,068
MEHMAS		ACCLAMATION	2018	IRE	50,000	50,000	106	98	166,535	99,571
HAVANA GREY		HAVANA GOLD	2020	ENG	55,000	6,000	60	50	141,246	72,197
NATHANIEL		GALILEO	2014	ENG	17,500	15,000	4	3	124,477	114,298
STARSPANGLEDBANNER		CHOISIR	2012	IRE	45,000	35,000	62	58	118,776	63,864
CHURCHILL		GALILEO	2019	IRE	30,000	25,000	34	21	117,444	45,462
SOLDIER HOLLOW		IN THE WINGS	2009	DEAD	-	PVT	5	5	112,790	21,648
TEOFILO		GALILEO	2009	IRE	30,000	30,000	19	16	112,698	71,441
PALACE PIER		KINGMAN	2023	ENG	45,000	55,000	36	26	108,140	82,276
GALIWAY		GALILEO	2017	FR	30,000	30,000	36	24	106,630	86,595
PINATUBO		SHAMARDAL	2022	ENG	35,000	35,000	31	23	103,559	80,681
SHOWCASING		OASIS DREAM	2012	ENG	45,000	45,000	47	41	98,563	67,234
GHAIYYATH		DUBAWI	2022	IRE	25,000	25,000	40	33	82,069	48,709
WINDSTOSS		SHIROCCO	2023	GER	4,000	4,000	3	3	79,018	54,122
GLENEAGLES		GALILEO	2017	IRE	17,500	15,000	26	17	78,769	37,885
KODIAC		DANEHILL	2008	IRE	35,000	65,000	26	23	76,521	70,436
PERSIAN KING		KINGMAN	2022	FR	25,000	30,000	16	9	76,455	53,787
SOTTSASS		SIYOUNI	2022	IRE	25,000	25,000	32	27	74,660	30,308
ACCLAMATION-GB		ROYAL APPLAUSE	2005	IRE	25,000	27,500	41	38	74,287	47,086
HELLO YOUMZAIN		KODIAC	2022	FR	22,500	25,000	32	27	72,666	59,534
SPACE BLUES		DUBAWI	2023	IRE	16,000	17,500	57	45	72,350	, 53,787
VICTOR LUDORUM		SHAMARDAL	2023	FR	15,000	15,000	33	28	70,129	47,063
INVINCIBLE SPIRIT		GREEN DESERT	2004	IRE	Private	60,000	23	17	69,207	67,111
CALYX		KINGMAN	2021	IRE	12,500	12,500	15	12	65,788	38,967
TASLEET		SHOWCASING	2020	IND	-	5,000	11	9	64,429	14,791
KENDARGENT		KENDOR	2009	FR	15,000	17,000	8	7	63,554	72,523
STUDY OF MAN		DEEP IMPACT	2021	ENG	12,500	12,500	13	13	62,768	41,132
AUSTRALIA		GALILEO	2016	IRE	17,500	35,000	43	35	61,772	43,297
ULYSSES		GALILEO	2019	ENG	9,000	10,000	19	14	61,187	35,644
TERRITORIES		INVINCIBLE SPIRIT	2018	ENG	10,000	10,000	15	9	60,249	29,455
STARMAN		DUTCH ART	2010	IRE	10,000	17,500	123	105	59,436	34,638
IFFRAAJ		ZAFONIC	2008	ENG	10,000	17,500	16	13	59,377	43,297
OASIS DREAM		GREEN DESERT	2005	ENG	15,000	20,000	28	21	58,922	51,957
KAMEKO		KITTEN'S JOY	2005	ENG	15,000	20,000	28	23	58,787	38,419
SIOUX NATION		SCAT DADDY	2022	IRE	27,500	10,000	96	88	58,494	46,263
51007 1471014	2013		2020	INL	27,500	10,000	50	00	JU,7J4	70,205

For a complete roster of all 190 European sires with yearlings sold at 2024 sales, please click here

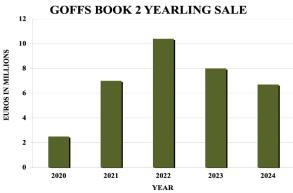
SECTION 2: WORLDWIDE SALES TICKER NORTH AMERICAN AND EUROPEAN YEARLINGS THROUGH OCTOBER 15, 2024



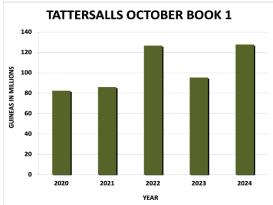
YEAR	CAT	RING	SOLD	% W/D	% S/R	% S/C	GROSS €	AVG €
2024	830	772	618	7.0%	80.1%	74.5%	13,669,900	22,120
2023	762	705	592	7.5%	84.0%	77.7%	14,068,100	23,764
2022	610	570	505	6.6%	88.6%	82.8%	13,384,500	26,504
2021	590	539	472	8.6%	87.6%	80.0%	13,456,151	28,509
2020	630	477	389	24.3%	81.6%	61.7%	8,330,348	21,415



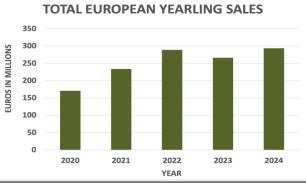
YEAR	CAT	RING	SOLD	% W/D	% S/R	% S/C	GROSS €	AVG €
2024	519	466	399	10.2%	85.6%	76.9%	51,082,500	128,026
2023	545	497	438	8.8%	88.1%	80.4%	53,770,500	122,764
2022	515	467	414	9.3%	88.7%	80.4%	50,204,500	121,267
2021	444	409	372	7.9%	91.0%	83.8%	40,581,500	109,090
2020	474	389	311	17.9%	79.9%	65.6%	24,473,359	78,692



YEAR	CAT	RING	SOLD	% W/D	% S/R	% S/C	GROSS €	AVG €
2024	480	449	332	6.5%	73.9%	69.2%	6,706,300	20,200
2023	512	464	350	9.4%	75.4%	68.4%	8,097,500	23,136
2022	525	480	415	8.6%	86.5%	79.0%	10,382,000	25,017
2021	407	368	337	9.6%	91.6%	82.8%	6,967,300	20,674
2020	387	273	185	29.5%	67.8%	47.8%	2,468,900	13,345



YEAR	CAT	RING	SOLD	% W/D	% S/R	% S/C	GROSS (gns)	AVG (gns)
2024	449	393	345	12.5%	87.8%	76.8%	127,823,000	370,501
2023	532	470	391	11.7%	83.2%	73.5%	95,395,000	243,977
2022	550	489	424	11.1%	86.7%	77.1%	126,671,000	298,752
2021	502	452	375	10.0%	83.0%	74.7%	86,369,000	230,317
2020	548	466	369	15.0%	79.2%	67.3%	82,385,000	223,266



YEAR	CAT	RING	SOLD	% W/D	% S/R	% S/C	GROSS €	AVG €
2024	3,082	2,832	2,317	8.1%	81.8%	75.2%	294,358,694	127,043
2023	3,115	2,833	2,369	9.1%	83.6%	76.1%	266,683,445	112,572
2022	2,946	2,695	2,357	8.5%	87.5%	80.0%	288,863,589	122,556
2021	2,685	2,459	2,126	8.4%	86.5%	79.2%	234,004,083	110,068
2020	2,462	2,008	1,593	18.4%	79.3%	64.7%	171,295,768	107,530

SECTION 3: KENTUCKY NOVEMBER SALES PREVIEW



Flightline had the highest first-crop stud fee of any stallion represented by their first weanlings at the Kentucky November sales Photo courtesy Lane's End

FIRST-CROP SIRES DOMINATE KENTUCKY NOVEMBER MIXED SALE ENTRIES

Does the market love first-year sires, or what? There are 15 Kentucky sires with 30 or more weanlings catalogued to Fasig-Tipton Kentucky's 'Night of the Stars' scheduled for Monday, November 4 and Keeneland November, which runs from November 5-13, and 12 of the 15 are F2024 sires with their first weanlings selling. Similarly, 10 (F2025) sires who covered their first crops in 2024 have 25 or more in-foal mares catalogued, and six of the ten stood their first season this year.

Every once in a while a 'golden' year for retiring stallions comes along, and the group of North American sires with first foals 2024 fits that bill, certainly in terms of their race records. The two most expensive F2024 sires are Lane's End **Flightline** and WinStar's **Life Is Good** but neither figures among the 12 F2024 sires with 30+ catalogued, as they have nine and 17 catalogued respectively. It's more the mid-range sires (their 2023 stud fees ranged from \$10,000-\$50,000) who have the highest representation.



Jack Christopher has 53 weanlings catalogued at the Kentucky November sales. Photo courtesy Coolmore Ashford.

Surprise! Three of the top four by number catalogued stand at Ashford. Top of the charts is the brilliant turf sprinter Golden Pal, by Uncle Mo out of the turf rocket Lady Shipman; he has 60 catalogued. Jack Christopher, whose only defeat in six career starts came when he ran 3rd in the 9-furlong G1 Haskell (his sire Munnings was also 3rd in the Haskell), has 53 catalogued, and **Epicenter**, from Not This Time's second crop and who was 2nd in both the G1 Kentucky Derby and G1 Preakness but who won the Eclipse Award as Champion 3yo Colt after his 5-length-plus demolition job in the G1 Travers, has 43 catalogued. Interrupting the Ashford march is Gainesway's Olympiad (48), by Speightstown out of a Medaglia d'Oro mare, who won six of his eight starts as a 4yo in 2022, including the G1 Whitney, and ran 2nd to Flightline in the G1 Breeders' Cup Classic. Ashford also stands the 2021 Champion 2yo Colt **Corniche** (31), by Quality Road, and stood the 2022 G1 Preakness winner Early Voting (30), by Gun Runner, though he stood the 2024 season at Taylor Made after encountering fertility problems at the end of the first year.



Cyberknife will be represented by 41 weanlings cataloged at Kentucky November sales. Photo courtesy Spendthrift

Spendthrift stands three of the twelve F2024 sires with 30+ catalogued: **Cyberknife** (41), also from Gun Runner's first crop, winner of the G1 Arkansas Derby and G1 Haskell and 2nd in the G1 Travers and G1 Dirt Mile (to Cody's Wish); 5-time G1 winner and Champion Sprinter **Jackie's Warrior** (35), by Maclean's Music; and 2022 G1 Belmont S. winner **Mo Donegal** (33), another by Uncle Mo. Gainesway, which stands Olympiad, also stands **Drain the Clock** (38), who defeated Jackie's Warrior in the 2021 G1 Woody Stephens in a Maclean's Music quinella. WinStar introduces **Nashville** (38), a speedball by Speightstown who ran 6 furlongs in 1:07:4 in the Perryville S. at Keeneland; and Juddmonte stands **Mandaloun** (32), who has the questionable distinction of gaining both his G1 wins (including the 2021 Kentucky Derby) by disqualification but is by Into Mischief and will have the might of Juddmonte homebreds in his corner. Spendthrift's **Vekoma** (38) and **Yaupon** (32) and Hill 'n' Dale's **Charlatan** (32) are the other sires with 30+ weanlings catalogued between the two sales.



Taiba, leading sire by number of in-foal mares catalogued at the Kentucky November sales Photo courtesy Spendthrift

Ten sires have 25+ mares catalogued in foal, and six of them covered their first crops this year: Spendthrift's 3-time G1 winner by Gun Runner, **Taiba** (43) and 2022 Champion 2yo Colt and 2023 G1 Florida Derby (key sire-making race) Forte (27), by Violence. There are 34 mares in foal to Lane's End's 2023 Champion Turf Horse Up to the Mark, by Not This Time, and 25 in foal to their 2023 Champion 3yo Colt, Arcangelo, by Arrogate. There are 28 mares catalogued in foal to Ashford's ultra-consistent **Gunite**, yet another by Gun Runner, who ran 1st or 2nd in 17 of his 21 career starts; and Juddmonte has another major bullet in two-time Champion Sprinter Elite Power (27), by Curlin. Among first-crop covering sires (F2025), Hill 'n' Dale's Loggins (23), Airdrie's 2023 G1 Kentucky Derby winner Mage (22), Spendthrift's Arabian Lion (20), and the mighty Cody's Wish (20), from Darley at Jonabell, all also have 20+ mares catalogued in foal.



Golden Pal, leading stallion by number of weanlings catalogued at Kentucky November sales Photo courtesy Coolmore Ashford

44 SIRES WITH 14+ WEANLINGS CATALOGUED, KENTUCKY NOVEMBER SALES

			-											
				2024	2023	2024 YRLG	2024 YRLG	APEX A	#	#	#	FT	KEE	VEE
SIRE NAME	FFLS	HIS SIRE	STANDS	FEE	FEE	#	AVG	RNR			# FILLIES			
						SOLD	(USD)	INDEX						
GOLDEN PAL	2024	UNCLE MO	KY	25,000	30,000	-	-	-	60	32	28	6	54	3
JACK CHRISTOPHER	2024	MUNNINGS	KY	40,000	45,000	-	-	-	53	21	32	9	44	2
OLYMPIAD	2024	SPEIGHTSTOWN	KY	35,000	35,000	-	-	-	48	27	21	5	43	2
EPICENTER		NOT THIS TIME	KY	40,000	45,000	-	-	-	43	20	23	6	37	3
CYBERKNIFE	2024	GUN RUNNER	KY	25,000	30,000	-	-	-	41	19	22	5	36	2
DRAIN THE CLOCK		MACLEAN'S MUSIC	KY	10,000	10,000	-	-	-	38	24	14	1	37	-
NASHVILLE		SPEIGHTSTOWN	KY	15,000	15,000	-	-	-	38	15	23	3	35	1
VEKOMA		CANDY RIDE	KY	15,000	15,000	54	147,216	-	38	18	20	5	33	1
JACKIE'S WARRIOR	-	MACLEAN'S MUSIC	KY	45,000	50,000	-	-	-	35	15	20	10	25	2
MO DONEGAL		UNCLE MO	KY	15,000	20,000	-	-	-	33	18	15	-	33	1
CHARLATAN		SPEIGHTSTOWN	KY	50,000	50,000	89	270,730	-	32	16	16	1	31	6
MANDALOUN		INTO MISCHIEF	KY	20,000	25,000	-	270,730	_	32	10	18	3	29	0
YAUPON		UNCLE MO	KY	,	,		100 070	-	32	14	16	3	29	-
				25,000	30,000	- 102	180,970	-			-	-	-	-
CORNICHE		QUALITY ROAD	KY	25,000	30,000		-	-	31	12	19	2	29	2
EARLY VOTING		GUN RUNNER	KY	20,000	25,000	-	-	-	30	15	15	1	29	1
PRACTICAL JOKE		INTO MISCHIEF	KY	45,000	25,000	67	167,029	1.93	29	14	15	3	26	2
MCKINZIE		STREET SENSE	KY	30,000	30,000	75	161,746	-	28	16	12	3	25	-
OMAHA BEACH		WAR FRONT	KY	40,000	30,000	57	96,365	2.70	27	11	16	3	24	-
ARMY MULE		FRIESAN FIRE	KY	25,000	12,500	34	81,137	1.29	26	20	6	1	25	-
MACLEAN'S MUSIC	2014	DISTORTED HUMOR	KY	40,000	50,000	76	143,912	1.27	25	9	16	1	24	-
GIRVIN	2020	TALE OF EKATI	KY	30,000	20,000	12	112,225	2.40	22	16	6	-	22	-
IDOL		CURLIN	KY	10,000	10,000	-	-	-	22	13	9	1	21	-
MYSTIC GUIDE	2024	GHOSTZAPPER	KY	12,500	15,000	-	-	-	22	12	10	-	22	1
OSCAR PERFORMANCE	2020	KITTEN'S JOY	KY	25,000	20,000	18	150,666	3.50	22	11	11	3	19	-
SPEAKER'S CORNER	2024	STREET SENSE	KY	17,500	20,000	-	-	-	22	10	12	-	22	1
HIGHLY MOTIVATED	2024	INTO MISCHIEF	KY	7,500	7,500	-	-	-	21	13	8	-	21	-
UNCLE MO	2013	INDIAN CHARLIE	KY	150,000	150,000	41	358,658	2.68	21	13	8	10	11	5
BOLT D'ORO	2020	MEDAGLIA D'ORO	KY	60,000	35,000	61	91,491	1.84	20	13	7	3	17	1
GREATEST HONOUR	2024	TAPIT	KY	7,500	7,500	-	-	-	19	10	9	1	18	-
MUNNINGS	2012	SPEIGHTSTOWN	KY	75,000	100,000	53	200,764	1.92	19	11	8	6	13	1
GOOD MAGIC	2020	CURLIN	KY	125,000	50,000	45	267,382	2.77	18	7	11	4	14	-
JUSTIFY	2020	SCAT DADDY	KY	300,000	100,000	48	364,042	4.93	18	10	8	8	10	6
VOLATILE	2022	VIOLENCE	KY	15,000	12,500	44	60,399	-	18	7	11	1	17	-
AUTHENTIC	2022	INTO MISCHIEF	KY	50,000	60,000	50	117,340	-	17	5	12	1	16	2
HARD SPUN	2009	DANZIG	KY	35.000	35.000	33	82,381	1.35	17	7	10	3	14	-
LIFE IS GOOD		INTO MISCHIEF	KY	85.000	100.000	-	-	-	17	8	9	4	13	4
ALOHA WEST		HARD SPUN	KY	8,500	10,000	-	-	-	16	10	6	1	15	-
MAXIMUS MISCHIEF		INTO MISCHIEF	KY	25,000	7,500	39	26,536	1.68	16	6	10	1	15	-
PINEHURST		TWIRLING CANDY	KY	7,500	7,500	-	-	-	16	6	10	-	16	-
TWIRLING CANDY		CANDY RIDE	KY	60,000	60,000	65	149,323		16	11	5	2	14	1
UPSTART		FLATTER	KY	30,000	30,000	47	70,925	1.73	16	11	5	~	16	1
VINO ROSSO		CURLIN		,	,			1.48	16	6	10	-	16	-
			KY	20,000	15,000	32	35,312							-
		MACLEAN'S MUSIC	KY	12,500	12,500	38	110,697	-	14	6	8	1	13	-
MAXFIELD	2023	STREET SENSE	KY	35,000	40,000	69	225,311	-	14	7	7	1	13	1

For a complete roster of all 148 sires with weanlings catalogued at the Kentucky November sales, please click here

2024 2024 APFX KFF KEE KEE 2024 2023 YRLG YRLG FT KEE # SIRE NAME FFLS HIS SIRE **STANDS** A RNR ВΚ ΒК BK FEE FEE # AVG CAT. NOV NOV INDEX 1 2 3-5 SOLD (USD) TAIBA GUN RUNNER 35,000 43 26 2025 KY ---2 41 2 13 UP TO THE MARK NOT THIS TIME KΥ 34 9 2025 25,000 _ _ 34 3 22 _ CHARLATAN 270,730 2023 SPFIGHTSTOWN KY 50,000 50.000 89 33 1 32 1 11 20 VINO ROSSO **CURLIN** 1.28 25 2021 KY 20.000 15.000 32 35,312 31 31 1 5 -JUSTIFY 4.93 2020 SCAT DADDY KY 300,000 100,000 48 364,042 30 11 19 14 4 1 GUN RUNNER GUNITE 2025 KΥ 35,000 28 28 10 18 FORTE 2025 VIOLENCE KΥ 50,000 27 1 26 1 16 9 -INTO MISCHIEF 25,000 167,029 1.93 8 PRACTICAL JOKE 2019 KY 45,000 67 27 1 26 1 17 **ELITE POWER** 2025 CURLIN KΥ 50.000 _ _ _ _ 27 2 25 6 17 2 ARCANGELO 2025 ARROGATE KΥ 35,000 _ 25 1 24 12 12 _ STREET SENSE 75 161,746 **MCKIN7IF** 2022 KΥ 30,000 30,000 24 24 1 1 22 -LOGGINS 2025 GHOSTZAPPER KY 7,500 ----23 -23 _ 2 21 OLYMPIAD _ 4 2024 **SPEIGHTSTOWN** KΥ 35,000 35,000 _ 23 _ 23 1 18 MAGE 2025 GOOD MAGIC KΥ 25,000 --_ 22 -22 1 21 45,000 EPICENTER NOT THIS TIME 40,000 5 2024 KΥ 21 22 1 16 --DISTORTED HUMOR MACLEAN'S MUSIC 50.000 143.912 1.27 7 2014 KΥ 40,000 76 22 -22 15 KΥ 2.34 5 CITY OF LIGHT 2020 QUALITY ROAD 35,000 60,000 43 141,418 21 _ 21 15 1 OMAHA BEACH 2021 WAR FRONT KΥ 40,000 30,000 57 96,365 2.7 21 1 20 6 14 ARMY MULE 2020 FRIESAN FIRE KΥ 25,000 12,500 34 81,137 1.29 20 -20 1 19 _ ARABIAN LION 2025 JUSTIFY KΥ 30,000 _ _ 20 _ 20 4 16 _ VEKOMA CANDY RIDE 15,000 54 147,216 20 5 15 2022 KΥ 15,000 _ 20 _ _ JACK CHRISTOPHER MUNNINGS KΥ 40.000 45,000 19 13 2024 20 1 6 --CODY'S WISH 2025 CURLIN KY 75,000 -20 4 16 1 14 1 ---JACKIE'S WARRIOR 2024 MACLEAN'S MUSIC KY 45,000 50,000 -_ _ 19 1 18 5 13 UNCLE MO INDIAN CHARLIE 2013 KΥ 150,000 150,000 41 358,658 2.68 19 3 16 5 9 2 1.94 NYQUIST UNCLE MO 55 2 2 2018 KΥ 85.000 55,000 321.461 19 17 15 0 GIRVIN TALE OF EKATI 30.000 20.000 112,225 5 2020 KΥ 12 2.4 18 _ 18 13 LIFE IS GOOD INTO MISCHIEF 5 2 2024 KY 85,000 100,000 18 18 11 INTO MISCHIEF 2010 HARLAN'S HOLIDAY KΥ 250,000 250,000 53 593,679 2.95 18 11 7 6 1 0 PAPPACAP 2025 **GUN RUNNER** KΥ 12,500 17 17 17 ---_ _ YAUPON 2023 UNCLE MO KΥ 25,000 30,000 102 180,970 -17 -17 _ 5 12 TWIRLING CANDY 1.73 2013 CANDY RIDE KY 60,000 60,000 65 149,323 17 1 16 8 8 150,000 NOT THIS TIME **GIANT'S CAUSEWAY** 135,000 97 3.1 2018 KY 388,855 17 2 15 9 6 0 VOLATILE 12,500 60,399 2022 VIOLENCE KY 15,000 44 -16 _ 16 _ 1 15 ANNAPOLIS WAR FRONT 14 2025 KΥ 12,500 16 1 15 1 GOLDEN PAL 2024 UNCLE MO KY 25,000 30,000 ---16 -16 _ 3 13 AUTHENTIC 2022 INTO MISCHIEF KΥ 50,000 60,000 50 117,340 15 7 8 16 1 FLIGHTLINE TAPIT 150,000 200,000 3 13 4 1 2024 KY ---16 8 DR. SCHIVEL 2025 VIOLENCE KY 12,500 _ 15 15 15 _ _ TWO PHIL'S 2025 HARD SPUN KΥ 12,500 15 15 15 NASHVILLE 2024 SPEIGHTSTOWN KY 15,000 15,000 15 15 1 14 ---EARLY VOTING 2024 **GUN RUNNER** KΥ 20,000 25,000 _ _ _ 15 _ 15 _ 4 11 BOLT D'ORO 2020 MEDAGLIA D'ORO KΥ 60,000 35,000 61 91,491 1.84 15 15 4 5 6

48 COVERING SIRES WITH 14+ MARES CATALOGUED, KENTUCKY NOVEMBER SALES

For a complete roster of all 164 covering sires with mares catalogued at the Kentucky November sales, please click here

MUNNINGS

WAR OF WILL

MAXIMUS MISCHIEF

ESSENTIAL QUALITY

IDOL

2012

2024

2021

2022

2023

SPEIGHTSTOWN

INTO MISCHIEF

WAR FRONT

CURLIN

TAPIT

KΥ

KY

KY

KΥ

KY

75,000

10,000

25,000

25,000

65,000

100,000

10,000

7,500

25,000

75,000

53

-

39

32

55

1.92

-

1.68

2

-

_

-

3

13

14

14

14

11

15

14

14

14

14

3 7 3

- -

14

14

_

2 12

4 7

200,764

26,536

53,141

201,584

SECTION 4: BILL'S TWEETS



Black type is assigned by 3 regional bodies in US, EU & Asia but there is no true int'l standard. There is a committee (IFAR) under @theIFHA. @AusBreeders could ask the Asia Pattern Committee to intervene & instruct sales co's to publish these as (Aus-G1) rather than (G1) 2/2.



Bill Oppenheim @billoppenheim · Oct 13

Black type is the foundation of value in the thoroughbred industry. The renegade actions of Racing Australia in usurping the assignment of black type races threaten the whole system internationally. @inglis_sales @mmsnippets @KarakaChat could refuse to publish them (continued)



Bill Oppenheim @billoppenheim · Oct 10

What a sale @Tattersalls1766 October 1. Never mind last year, the real story is that the 370,501 gns average (~US\$505k) was +24% from the '22 record & with 101 fewer catalogued (-18%) vs '22 the 127,823,000 gns gross still beat the '22 record. It looks like US interests bot ~43.



Bill Oppenheim @billoppenheim · Oct 9

This year's @Tattersalls1766 October 1 catalogue is 448 vs 550 in 2022 (-19%) but this sale may still equal 2022 record gross of 126,671,00. But not a good sale for Dubawi: 14 offered so far, 6 sold though they have averaged 1,095,833 gns- well good sale for the 6 but not the 8.



Bill Oppenheim @billoppenheim · Oct 9

We have the answer now about @Tattersalls1766 October 1 - it's just a very strong sale. Today's average 345k so for 2 days 234 sold/298 catalogued (78.5%) for 83,063,000, avg 354,970 gns + 45% from last year but more significantly + 19% from record 2022 sale.



Bill Oppenheim @billoppenheim · Oct 8

Spectacular session today @Tattersalls1766, avg 366k gns +50% from whole sale last year- but remember, last year was -18% from '22 whole sale avg of 298k gns so today's session +23% from that figure. We see tomorrow if all sale like this or not. ~15 bought by US interests today.



Bill Oppenheim @billoppenheim · Oct 7 My legendary Newmarket landlord

🚊 Tattersalls 🤣 @Tattersalls1766 · Oct 7

An alternative guide to Park Paddocks ahead of the #TattsOctober Yearling Sale.

🌝 @MartMitchy understood the assignment...



Bill Oppenheim @billoppenheim · Oct 5

Tiz the Law @coolmorestud strikes back as Non Compliant steps up from maiden company to win the G2 Oak Leaf, his 3rd SW & 1st GSW. McKinzie @Gainesway has a live runner in the G1 American Pharoah later. These 2 are top of the crop right now.



Bill Oppenheim @billoppenheim · Oct 5

In other news- from his first @coolmorestud crop Wootton Bassett now has NINE 2yo SW (6 GSW) and is the EU Leading Sire of 2yo's ahead of @HoStud Mehmas who has equalled his record-breaking 56 2yo winners. And in Australia @VineryStud Ole Kirk had a 1st & 2nd in 2yo stakes today.



Bill Oppenheim @billoppenheim \cdot Oct 5

Wow. McKinzie @Gainesway just went to the top of the class among NA Freshman Sires with a G1 double at Aqueduct - Scottish Lassie in the Frizette and previous G1 Hopeful winner Chancer McPatrick in the Champagne. He was always a top prospect and boy is he proving why now.



Bill Oppenheim @billoppenheim · Sep 28

Wimbledon Hawkeye was 2nd to The Lion In Winter in the 7f G3 Acomb but triumphed today in the 1m G2 Royal Lodge to give @Tweenhills @Qatar_Racing Kameko a G1W & a G2W in his first crop. That makes him the #1 EU freshman sire in class terms for sure.



Bill Oppenheim @billoppenheim · Sep 23

Six weeks out from the @BreedersCup so maybe jumping the gun but right now 3 of my votes for the Eclipse Awards: the late great Brereton C Jones @AirdrieStud for Leading Breeder, @KennyMcPeek for Leading Trainer, Flavien Prat (43 GSW this year) for Leading Jockey. Think about it!